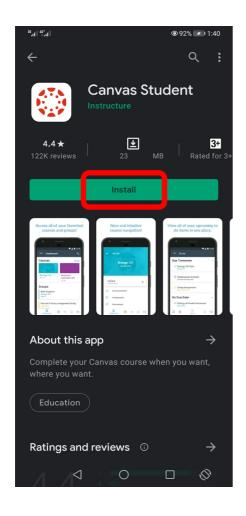





How to Install the Canvas Student Mobile App on an Android device

Step 1: Go to your app store, search for Canvas Student and install the app

Step 2: Open Canvas
Student








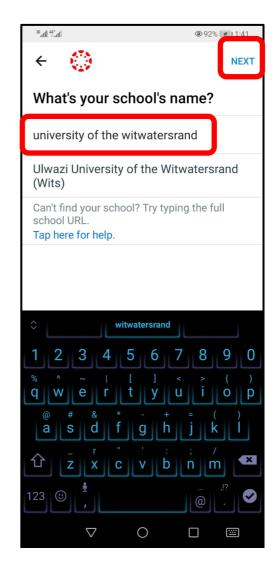


LEARNING AND TEACHING STUDENT SUPPORT

Step 3: Select 'Find my School'

Step 4: Enter 'University of the Witwatersrand' and click 'Next'





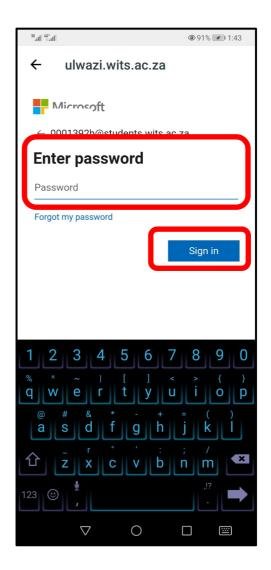


LEARNING AND TEACHING STUDENT SUPPORT

Step 5: Enter your Wits email address and select 'Next'

Step 6: Enter your Wits password and select 'Sign In'







LEARNING AND TEACHING STUDENT SUPPORT

Step 7: You will land on your Canvas Dashboard

